

#### **TERMINA**

2-channel 7 day timers

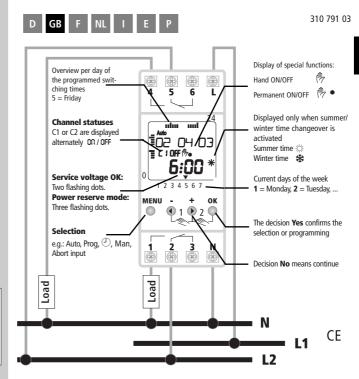


According to version
preprogrammed
with the current time
and summer/winter
norm time

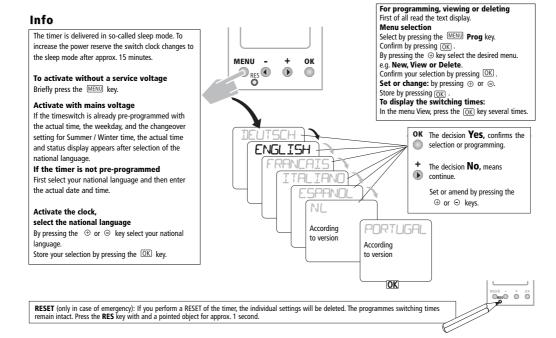


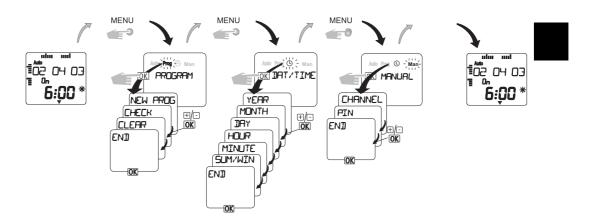
# Safety Information

The connection and installation of electrical appliances must be performed by a skilled electrician only. Any intervention into or modifications to the appliance shall lead to the lapse of all warranty rights. Comply with your national regulations and all relevant safety stipulations.

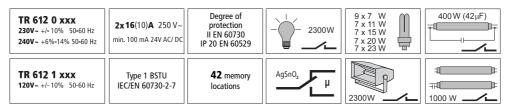


## First contact

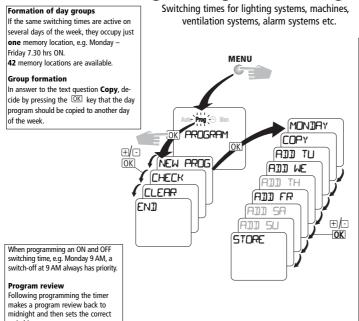




### Technical data



# Programming the switching time



switching status.

#### **Example**

**Example:** Switching on the lighting of a sports hall on Mon., Tues., Thurs., Fri. from 7.30h until 12h.

#### Programming example

Select **PROG** by pressing the MENU key. Store your selection by pressing the OK key. Select **NEW** by pressing the ⊕ or ⊙ . Store your selection by pressing the OK key. Select channel **C1 or C2** by pressing  $\oplus$  or  $\odot$  . Store your selection by pressing  $\boxed{\mbox{OK}}$  . Select **ON** by pressing ⊕ or ⊙.

Store your selection by pressing OK. Set the hours and minutes by pressing the ⊕ or ⊙ key. Store selection by pressing OK

To store this day of the week only Select weekday by pressing  $\, \oplus \,$  or  $\, \odot \,$  . Select **STORE** by pressing  $\, \oplus \,$  .

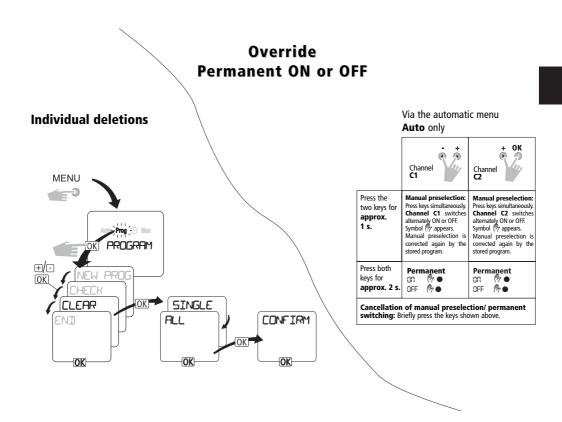
Store by pressing OK

## To copy to other days of the week

Store COPY by pressing OK . Select weekday by pressing  $\,\oplus\,$  or  $\,\odot\,$  . Store by pressing OK

To leave out a day of the week, skip by pressing the ⊕ key.

Finally select the **STORE** display by pressing  $\oplus$ . Store your selection by pressing OK



# Setting/ correcting the date and time summer/winter time

## Automatic summer/winter time

According to version the timer is pre-programmed ex-works complete with the changeover. Should you switch off the automatic facility or wish to alter it, first of all read the text display.

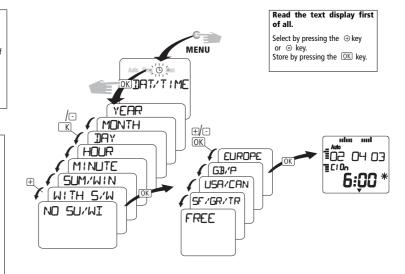
Select by pressing ⊕ or ⊙ .

Store by pressing OK .

Free Prog to select sum/win change-over other than EUR-GB-USA. Select sum/win, and after with sum/win. Store with OK . Select rule FREE – with buttons  $\oplus$  or  $\odot$ Input month and weeks for sum/win.

Store with OK .
E.g. Month = March Week 4 = fourth week Week 5 = last week in month Note: In sum/win free Prog the time change is set automatically at

sunday 2 AM. Time change is not available.



### PIN code

#### PIN

The device can be locked against unauthorized use with a 4 digit code number.

Select the Manual menu using  $\,\oplus\,$  oder  $\,\ominus\,$  . Confirm with the OK button.

#### Selection WITH PIN

Select **WITH PIN** using  $\oplus$  oder  $\odot$  . Confirm with the  $\overline{\bigcirc K}$  button. Make note of any desired 4-digits number.

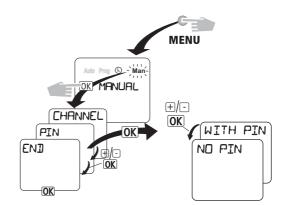
Select the first digit of your 4 digit code using ⊕

Confirm the entered digit with  $\overline{\text{OK}}$  . Select further digits as described using  $\oplus$  oder  $\odot$ . Confirm each selected digit with the OK button.

The device is locked 90 sec. after the last keystroke and can only be operated after the correct PIN code is entered.

#### Selection WITHOUT PIN

Select WITHOUT PIN using ⊕ oder ⊖. Confirm with the OK button.



If a PIN code has been activated, the timer can no longer be activated without a valid PIN code after a RESET.

The device must be sent in!

PETER WARBURTON PTY. LIMITED, 64 Brittania Road, Castle Hill NSW 2154, Australia, Tel.: (02) 9899 2908, Fax: (02) 9899 4486

**GB** TIMEGUARD LTD., Victory Park, 400 Edgware Road, London NW2 6ND Tel. 0208/4508944, Fax 0208/4525143