




Product Datasheet

08 Downlights Adjustable LED>Adjustable Multi LED

11106LB/D/35



6W LED adjustable multiled downlight, IP20.

Requires 350mA driver.

Complies with standard EN60598-1 and any other specific standards.









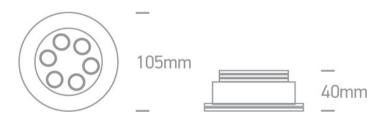
Downloads







Dimensions



Gallery



Must be ordered separately



89008

Physical Specification 08 Downlights Adjustable LED Item Group Adjustable Multi LED Family Order Code 11106LB/D/35 Colour Black Material Aluminium Shape Circular Height 40mm Diameter 105mm **Cutout Hole Diameter** 90mm Recessed Ceiling Yes Depth Required 50mm Indoor Yes Adjustable 1 Direction

Electrical Characteristics

Fitting	
Input Type	Constant Current
Input Current	350mA
Safety Class	<u> </u>
Power(Watts)	6W
IP Rating	IP20
Light Source	LED built in
LED Number	6
Cable Length	40cm
F Mark	F

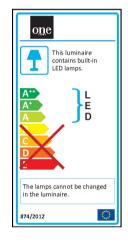
Illumination Data

Colour Temperature 6000K

Lumen Output	360lm
Light Efficiency	60lm/W
Beam Angle	35°
Illumination Diagram	

Packing Info	
Pcs/Carton	50
Barcode	5291889022091
HS Code	9405409900

Energy Label



Warranty Wee Directive 2 Years Yes

switch to one light!

